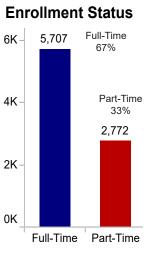


Fall 2018 Total Enrollment: 8,479

Enrollment by Enrollment by College Gender 1,868 2K-Male 1,390 1,286 41% 1,180 1,091 791 789 1K 3,470 84 0K N/A Arts & Business & Education Health Science Other Human Female Humanities Industry Professions Services & 59% & Wellness Social 5,009 Sciences



Undergraduate

Students by

Status

75%

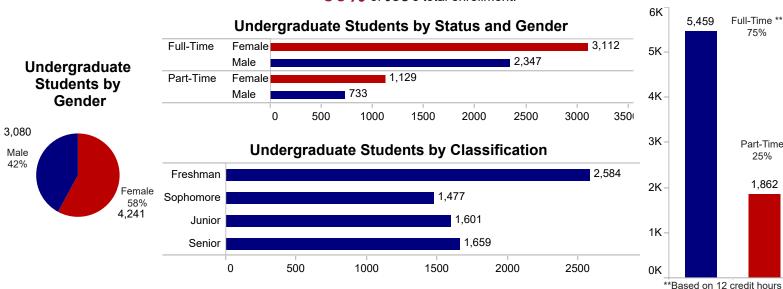
25%

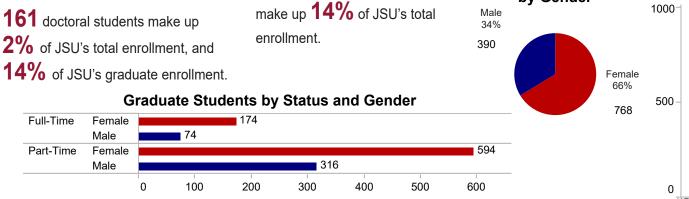
1,862

Enrollment by Ethnicity

Ethnicity	Freshman	Sophomore	Junior	Senior	Graduate	Grand Total
American Indian or Alaska Native	10	3	7	16	10	46
Asian or Asian American	35	20	14	18	14	101
Black or African American	491	238	262	317	284	1,592
Hispanic/Latino	1	7	25	28	10	71
Native Hawaiian or Other Pacific Islander	3	1			2	6
Race/Ethnicity Unknown	229	93	72	69	39	502
White	1,815	1,115	1,221	1,211	799	6,161
Grand Total	2,584	1,477	1,601	1,659	1,158	8,479

Undergraduate Enrollment: 7,321 undergraduate students make up **86%** of JSU's total enrollment.





Graduate Students by Status 1000 Part-Time 910 79% Full-Time ** 21% 248 **Based on 9 credit hours

Graduate Students

by Gender

Fall 2018 - Institutional Research and Effectiveness

Graduate Enrollment: 1,158 graduate students

First-Time Freshmen:

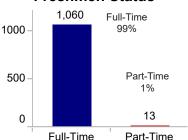
1,073 First-Time Freshmen

make up 13% of JSU's total enrollment.

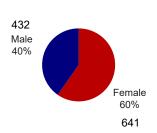
The average age of First-Time

Freshmen is 18 years.

First-Time Freshmen Status



First-Time Freshman Gender



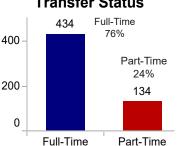
First-Time Transfers:

568 students transferred to JSU this fall.

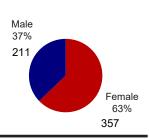
The average age of First-Time

Transfer Students is **25** years.

First-Time **Transfer Status**



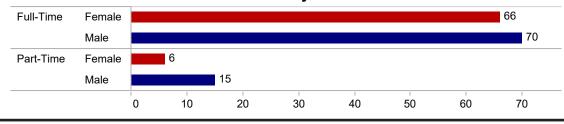
First-Time **Transfer Gender**



International Student Enrollment:

157 International students representing 50 countries attend JSU.

International Students by Status and Gender



Top 10 Countries of Origin

Canada China India	15
Spain	9
Colombia	8
Nigeria	8
Saudi Arabia	
Germany	7
Argentina	
Kuwait	6

Full-Time Equivalency

Undergraduate*.....7,275

Graduate**.....728


Doctoral**.....100

Overall......8,103

*Undergraduate FTE based on 12 hours

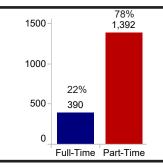
**Graduate and Doctoral FTE based on 9 hours

Average Age



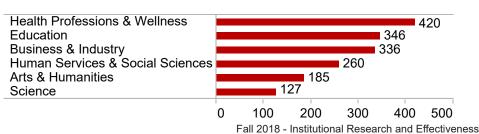
Distance Education:

1,782 JSU Students are enrolled exclusively in Distance Education courses this fall.



Degrees Conferred: 1,674 students received their degrees

between July 1, 2017 and June 30, 2018.



Mission

Jacksonville State University, as a learning-centered community, provides distinctive educational, cultural and social experiences to prepare students to be competent, ethical professionals and engaged, responsible, global citizens.

Vision

Jacksonville State University will be recognized nationally for excellence in providing a transformational learning environment that supports student success and engagement, regional stewardship and innovation.

Key Strategic Initiatives

- Increase Enrollment
- Expand Regional Stewardship
- Enhance University Resources
- Expand Innovative Educational Experiences
- Enhance Branding and Marketing
- Enhance Human Capital
- Enhance University Infrastructure

Core Values

Jacksonville State University is committed to:

- Student-Centered Culture
- Excellence
- Transformation
- Innovation
- Engagement
- Stewardship
- Integrity
- Inclusivity

Institutional Research and Effectiveness

Jacksonville State University

307 Bibb Graves Hall 700 Pelham Road North Jacksonville, AL 36265