Spring 2010

aner

RE DER

111

-

-

1 m

S

All

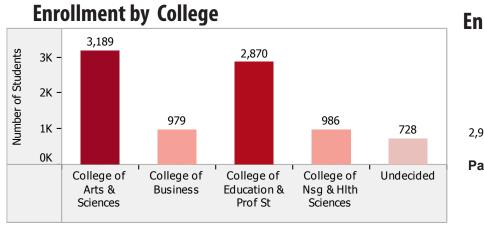
TTT

Jacksonville State University Jacksonville, Alabama www.jsu.edu

T

-

Spring 2010 Enrollment 8,752



Sophomore

7

12

479

21

69

14

893

1,495

Junior

7

17

448

21

61

15

1,049

1,618

Freshman

8

23

820

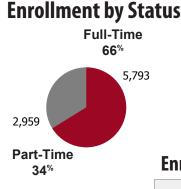
32

38

23

1,205

2,149



Grand Total

54

89

2,522

112

276

93

5,606

8,752

Graduate

9

11

333

14

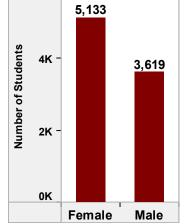
30

19

998

1,414

Enrollment by Gender



Undergraduate Enrollment 7,338

Senior

23

26

442

24

78

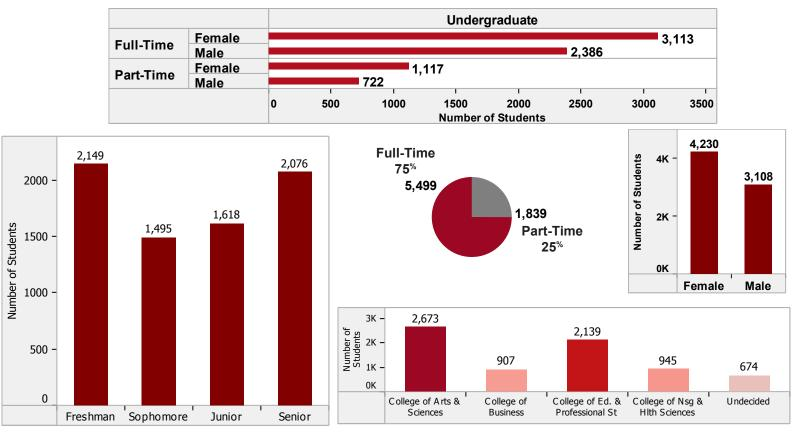
22

1,461

2,076

Undergraduate students make up 84[%] of JSU's total Spring 2010 enrollment.

Enrollment of Undergraduate Students is up by 23 students from Spring 2009.



JSU Office of Institutional Research and Assessment

Ethnicity

Hispanic

Other

Not Reported

Grand Total

Am Indian/Alask Native

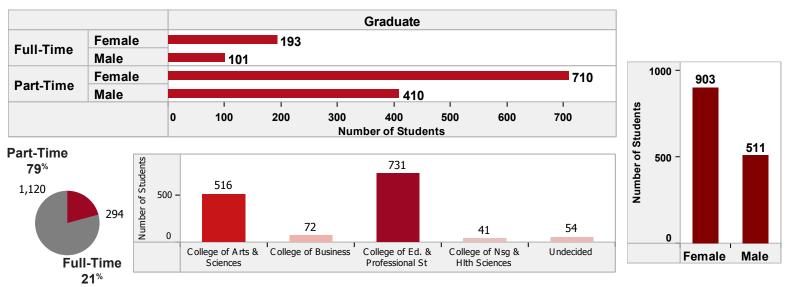
Asian or Pcf Islander

Black, Non-Hispanic

White, Non-Hispanic

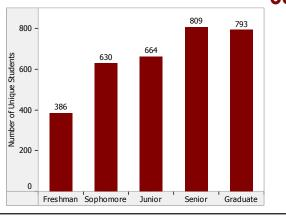
Graduate Enrollment 1,414

1,414 graduate students make up 16[%] of JSU's total enrollment.

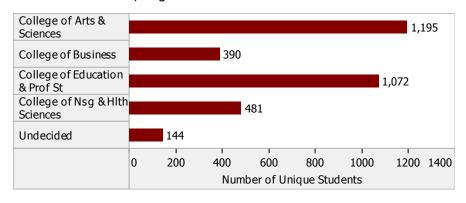


Distance Education

3,282 JSU students are enrolled in Distance Education courses this Spring.



38 more students than in Spring 2009.



Faculty and Staff *

Total Faculty

Full-Time Faculty by Rank				Total F
	Male	Female	Grand Total	Full Time
Professor	69	20	89	Part Time
Associate Professor	34	30	64	
Assistant Professor	48	33	81	Grand Total
Instructor	24	64	88	
Grand Total	175	147	322	

Total Employees By Gender and Race/Ethnicity							
	Male	Female	Grand Total				
Amer. Indian/Alask. Native	1	1	2				
Asian or Pacific Islander	9	8	17				
Black, Non-Hispanic	24	41	65				
Hispanic	4	4	8				
Not Reported	1	2	3				
Other	1	1	2				
White, Non-Hispanic	413	546	959				
Grand Total	453	603	1,056				

Full-Time Faculty by Gender and Race/Ethnicity					
	Male	Female	Grand Total		
Amer. Indian/Alask. Native	1		1		
Asian or Pacific Islander	8	4	12		
Black, Non-Hispanic	7	14	21		
Hispanic	2	1	3		
White, Non-Hispanic	157	128	285		
Grand Total	175	147	322		

Full-Time Staff by Ethnicity & Gender					
Ethnicity	Male	Female	Grand Total		
American Indian/Alaskan Native		1	1		
Asian or Pacific Islander	1	3	4		
Black, Non-Hispanic	12	20	32		
Hispanic	1	2	3		
White, Non-Hispanic	174	283	457		
Grand Total	188	309	497		

* Based on November 1, 2009 data.

Photos Courtesy of Steve Latham

JSU Office of Institutional Research and Assessment

Our Mission

Jacksonville State University is a public, comprehensive teaching institution that provides educational, cultural, and social experiences for a diverse undergraduate and graduate student population. As a student-centered university, Jacksonville State University strives to balance academic challenges with a range of support services for students' academic, career and personal goals. As an academic institution, Jacksonville State University seeks to produce broadly educated graduates with skills for employment, citizenship, and life-long learning. As a comprehensive university, Jacksonville State University supports scholarly and service activities consistent with its academic and professional strengths.

Our Vision

Jacksonville State University will be the regional comprehensive institution of choice for students who want a strong, high quality education. Students will be challenged academically by dedicated and accessible faculty and have access to the latest technology to develop skills for success in an expanding global community. Curricula offerings will utilize developing methods of instruction to eliminate barriers of time and distance and allow the JSU experience to transcend regional boundaries. Highly responsive services that demonstrate the institution's commitment to continuous improvement will ensure JSU's reputation as the friendliest campus in the South.

Our Goals

- 1. Educate students to be productive, responsible citizens and effective leaders.
- 2. Advance student learning through academic excellence.
- 3. Increase student and faculty participation in research and service activities.
- 4. Create a diverse learning community that facilitates academic and professional excellence.
- 5. Effectively use technology to support learning, research, information management and evidence based decision-making.
- 6. Continuously improve administrative processes and services.
- 7. Enhance revenue growth and financial planning to ensure adequate fiscal resources for the university.

Our Core Values

- 1. Quality teaching to prepare students for employment, citizenship and life-long learning.
- 2. Providing an affordable quality education.
- 3. Excellence in all aspects of university life.
- 4. The social, intellectual, cultural and physical development of students, faculty and staff.
- 5. The support of intellectual and academic freedom, dialogue and the free exchange of ideas.
- 6. Student accessibility of faculty and staff.
- 7. Maintaining diversity in faculty, staff and student body.
- 8. Collegial decision-making.
- 9. Providing access to state-of-the-art technology.
- 10. Providing a continuous improvement environment.
- 11. Maintaining a beautiful campus that preserves the historical architecture of the University.
- 12. Being the friendliest campus in the South.

Office of Institutional Research and Assessment Jacksonville State University

Dr. Alicia Simmons, Director

203 Bibb Graves Hall, 700 Pelham Road North, Jacksonville, Al 36265 Phone (256) 782-8144 www.jsu.edu/oira email: oira@jsu.edu