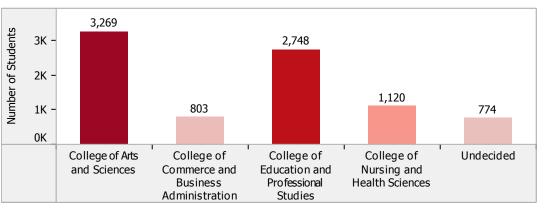


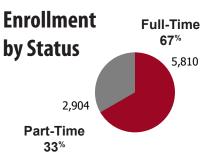
JSU at a Glance Spring 2012

Jacksonville State University - Jacksonville, Alabama - www.jsu.edu

Spring 2012 Enrollment 8,714

Enrollment by College





Enrollment by Gender

Enrollment by Ethnicity

Female

Female

Male

Male

Full-Time

Part-Time

	<u> </u>					
Race Description	Freshman	Sophomore	Junior	Senior	Graduate	Grand Total
American Indian/Alaska Native	12	5	9	13	4	43
Asian/Asian American	13	6	14	23	16	72
Black/African American	655	528	479	544	272	2,478
Hispanic/Latino	36	17	18	34	14	119
Ntv Hawaiian/Other Pacific Isl	1	2	1	4		8
Unknown	90	29	57	68	40	284
Other	18	14	15	16	5	68
White/Non-Hispanic	1,295	993	1,104	1,449	801	5,642
Grand Total	2,120	1,594	1,697	2,151	1,152	8,714

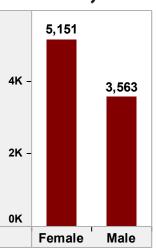
1.237

1500

741

500

1000



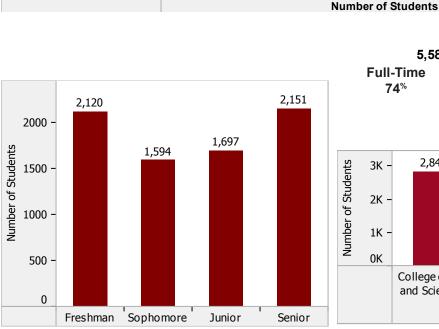
Undergraduate Enrollment 7,562

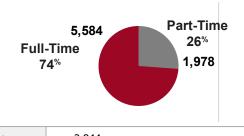
Undergraduate students make up **87**% of JSU's total Spring 2012 enrollment.

Enrollment of Undergraduate Students is up by 167 students from Spring 2011.

2000

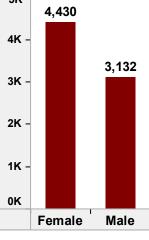
Undergraduate

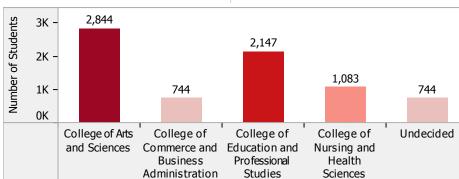




2,391

2500





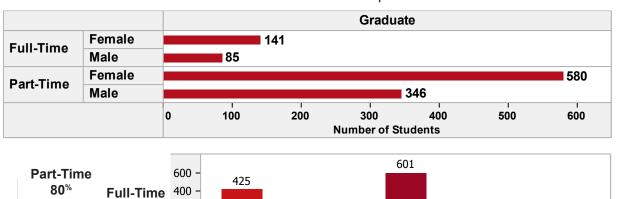
3.193

3500

3000

Graduate Enrollment 1,152

Graduate students make up **13**% of JSU's total enrollment.

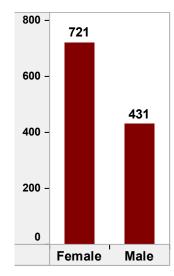


59

College of

Commerce and

Business Administration



Distance Education

College of

Education and

Professional

Studies

37

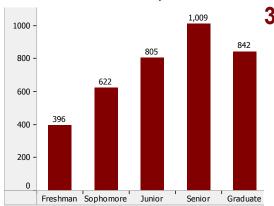
College of

Nursing and

Health

Sciences

3,674 JSU students are enrolled in Distance Education courses this Spring.



20%

226

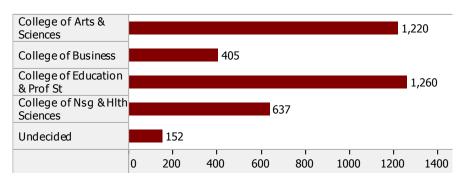
926

200

College of Arts

and Sciences

303 more students than in Spring 2011.



30

Undecided

Faculty and Staff

321 163 484

Full-Time	·				
	Male	Female	Grand Total	Total Fa	cult
Professor	64	19	83	Full Time	
Associate Professor	37	35	72	Part Time	
Assistant Professor	49	33	82	Grand Total	
Instructor	25	59	84	Grand Total	
Grand Total	175	146	321		

Full-Time Faculty by Gender and Race/Ethnicity					
	Male	Female	Grand Total		
Amer. Indian/Alask. Native	2	1	3		
Asian or Pacific Islander	10	6	16		
Black, Non-Hispanic	8	13	21		
Hispanic	1	2	3		
White, Non-Hispanic	154	124	278		
Grand Total	175	146	321		

Total Employees By Gender and Race/Ethnicity					
	Male	Female	Grand Total		
Amer. Indian/Alask. Native	2	2	4		
Asian or Pacific Islander	12	10	22		
Black, Non-Hispanic	32	55	87		
Hispanic	4	6	10		
Not Reported		1	1		
Other		1	1		
White, Non-Hispanic	420	551	971		
Grand Total	470	626	1,096		

Full-Time Staff By Gender and Race/Ethnicity				
	Male	Female	Grand Total	
Amer. Indian/Alask. Native		1	1	
Asian or Pacific Islander	1	3	4	
Black, Non-Hispanic	21	29	50	
Hispanic	2	3	5	
White, Non-Hispanic	201	296	497	
Grand Total	225	332	557	

Mission Statement

Jacksonville State University provides distinctive educational, cultural and social experiences for a diverse student population. As a learning-centered university, Jacksonville State University strives to challenge students academically in a responsive environment, meeting students' educational, career and personal goals. As an academic institution, Jacksonville State University seeks to produce broadly educated graduates prepared for global engagement. As a public, comprehensive university, Jacksonville State University promotes excellence in scholarly and service activities consistent with its academic and professional strengths.

Vision Statement

Jacksonville State University strives for continuous improvement as a learning-centered community committed to developing the ability to think critically, solve problems creatively and collaboratively, and communicate effectively.

University Goals

- 1. Educate students to be productive, responsible citizens and effective leaders.
- 2. Advance student learning through academic excellence.
- 3. Increase student and faculty participation in research and service activities.
- 4. Create a diverse learning community that facilitates academic and professional excellence.
- 5. Effectively use technology to support learning, research, information management and evidence based decision-making.
- 6. Continuously improve administrative processes and services.
- 7. Enhance revenue growth and financial planning to ensure adequate fiscal resources for the University.

Core Values

- Quality teaching to enhance student learning and leadership skills for employment, citizenship, and life-long development.
- 2. Academic as well as overall excellence in all aspects of university life.
- 3. The ethical, social, intellectual, cultural and physical development of students, faculty, and staff.
- 4. The support of intellectual and academic freedom, dialogue and the free exchange of ideas.
- 5. Building effective relationships and communication paths among departments, faculty, staff, students, and alumni.
- 6. Maintaining diversity in faculty, staff, and student body.
- 7. Enhanced efforts to accommodate students' understanding and needs regarding University policies and practices.
- 8. Enhanced use of and access to current technology.
- 9. Continuous improvement of a learning centered environment.

Office of Institutional Research and Assessment Jacksonville State University

Dr. Alicia Simmons, Director
203 Bibb Graves Hall, 700 Pelham Road North, Jacksonville, Al 36265
Phone (256) 782-8144 www.jsu.edu/oira email: oira@jsu.edu