

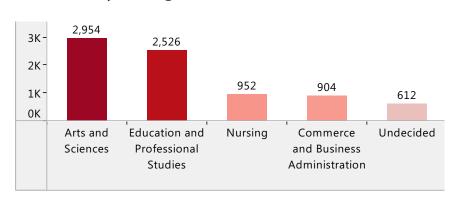
# JSU at a Glance

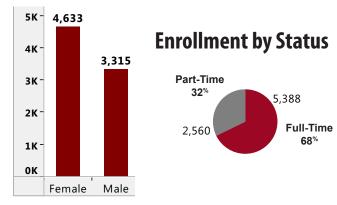
**Spring 2014 Quick Facts** 

# Spring 2014 Enrollment 7,948

### **Enrollment by College**

### **Enrollment by Gender**





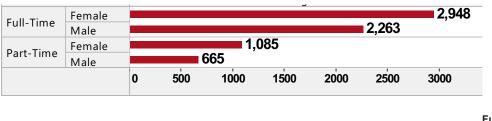
# Enrollment by Ethnicity

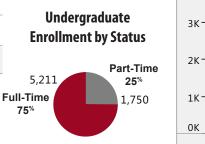
Race Description	Freshman	Sophomore	Junior	Senior	Graduate	Doctoral	<b>Grand Total</b>
American Indian/Alaska Native	10	7	15	11	5		48
Asian/Asian American	21	13	14	19	21	1	89
Black/African American	461	420	408	545	244	2	2,080
Hispanic/Latino	30	33	14	25	9		111
Ntv Hawaiian/Other Pacific Isl		1	1	2	2		6
Unknown	26	36	31	38	24		155
Other	30	18	11	15	3		77
White/Non-Hispanic	1,168	1,042	1,150	1,346	650	26	5,382
Grand Total	1,746	1,570	1,644	2,001	958	29	7,948

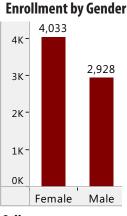
### **Undergraduate Enrollment 6,961**

Undergraduate students make up 88% of JSU's total Spring 2014 enrollment.

### Undergraduate Enrollment by Gender and Status

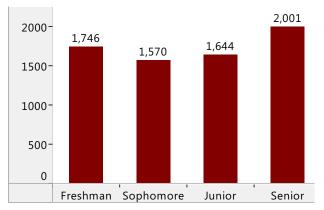


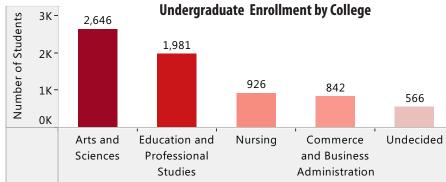




**Undergraduate** 

### **Undergraduate Enrollment by Classification**

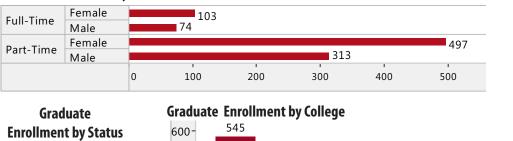


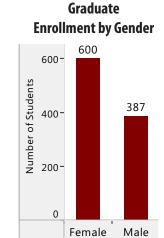


### **Graduate Enrollment 987**

Graduate students make up 12% of JSU's total enrollment.

#### **Graduate Enrollment by Gender and Status**





# Full-Time 400- 308

177

Education and Arts and Commerce Undecided Nursing Professional Sciences and Business Studies Administration

### **Distance Education**

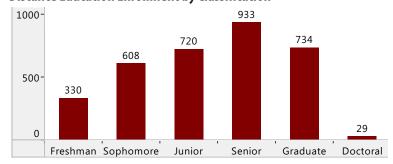
3,354 JSU students are enrolled in Distance Education courses this Spring.

### **Distance Education Enrollment by Classification**

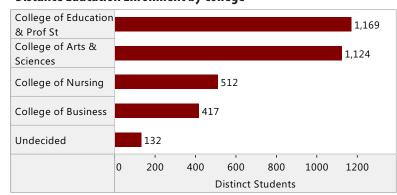
810

Part-Time

82%



#### **Distance Education Enrollment by College**



### **Faculty and Staff**

Full-Time Faculty by Rank					
	Male	Female	Grand Total		
Professor	67	24	91		
Associate Professor	40	36	76		
Assistant Professor	32	28	60		
Instructor	26	64	90		
Grand Total	165	152	317		

Total Faculty			
Full Time	318		
Part Time	172		
<b>Grand Total</b>	490		

Full-Time Faculty by Gender and Race/Ethnicity				
	Male	Female	Grand Total	
Amer. Indian/Alask. Native	2	1	3	
Asian or Pacific Islander	9	5	14	
Black, Non-Hispanic	8	13	21	
Hispanic	1	2	3	
White, Non-Hispanic	146	131	277	
Grand Total	166	152	318	

Total Employees By Gender and Race/Ethnicity				
	Male	Female	<b>Grand Total</b>	
Amer. Indian/Alask. Native	2	4	6	
Asian or Pacific Islander	12	8	20	
Black, Non-Hispanic	27	50	77	
Hispanic	3	8	11	
Not Reported	1		1	
Other		2	2	
White, Non-Hispanic	433	553	986	
Grand Total	478	625	1,103	

Full-Time Staff By Gender and Race/Ethnicity					
	Male	Female	<b>Grand Total</b>		
Amer. Indian/Alask. Native		1	1		
Asian or Pacific Islander	2	3	5		
Black, Non-Hispanic	16	30	46		
Hispanic	1	4	5		
White, Non-Hispanic	205	289	494		
Grand Total	224	327	551		

### Mission Statement

Jacksonville State University provides distinctive educational, cultural and social experiences for a diverse student population. As a learning-centered university, Jacksonville State University strives to challenge students academically in a responsive environment, meeting students' educational, career and personal goals. As an academic institution, Jacksonville State University seeks to produce broadly educated graduates prepared for global engagement. As a public, comprehensive university, Jacksonville State University promotes excellence in scholarly and service activities consistent with its academic and professional strengths.

### Vision Statement

Jacksonville State University strives for continuous improvement as a learning-centered community committed to developing the ability to think critically, solve problems creatively and collaboratively, and communicate effectively.

## **University Goals**

- 1. Educate students to be productive, responsible citizens and effective leaders.
- 2. Advance student learning through academic excellence.
- 3. Increase student and faculty participation in research and service activities.
- 4. Create a diverse learning community that facilitates academic and professional excellence.
- 5. Effectively use technology to support learning, research, information management and evidence based decision-making.
- 6. Continuously improve administrative processes and services.
- 7. Enhance revenue growth and financial planning to ensure adequate fiscal resources for the University.

### Core Values

- 1. Quality teaching to enhance student learning and leadership skills for employment, citizenship, and life-long development.
- 2. Academic as well as overall excellence in all aspects of university life.
- 3. The ethical, social, intellectual, cultural and physical development of students, faculty, and staff.
- 4. The support of intellectual and academic freedom, dialogue and the free exchange of ideas.
- 5. Building effective relationships and communication paths among departments, faculty, staff, students, and alumni.
- 6. Maintaining diversity in faculty, staff, and student body.
- 7. Enhanced efforts to accommodate students' understanding and needs regarding University policies and practices.
- 8. Enhanced use of and access to current technology.
- 9. Continuous improvement of a learning centered environment.

Office of Planning and Research Jacksonville State University

Dr. Alicia Simmons, Executive Director 203 Bibb Graves Hall, 700 Pelham Road North, Jacksonville, Al 36265 Phone (256) 782-8144 www.jsu.edu/oira email: oira@jsu.edu