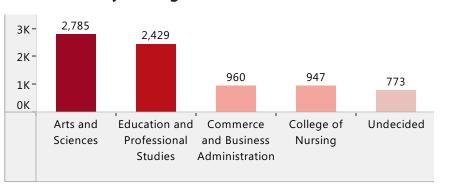


Spring 2015 Quick Facts

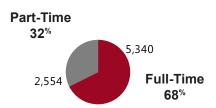


Spring 2015 Enrollment 7,894

Enrollment by College



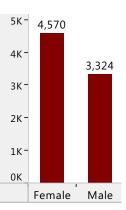
Enrollment by Status



Enrollment by Ethnicity

·	•						
Race Description	Freshman	Sophomore	Junior	Senior	Graduate	Doctoral	Grand Total
American Indian/Alaska Native	19	6	18	9	9		61
Asian/Asian American	16	17	13	20	13	1	80
Black/African American	434	369	382	464	245	3	1,897
Hispanic/Latino	42	31	17	26	7		123
Ntv Hawaiian/Other Pacific Isl	1		3	3	3		10
Unknown	50	21	48	51	23		193
Other	26	20	16	13	2		77
White/Non-Hispanic	1,294	964	1,209	1,359	599	28	5,453
Grand Total	1,882	1,428	1,706	1,945	901	32	7,894

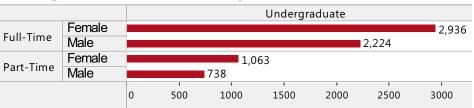
Enrollment by Gender



Undergraduate Enrollment 6,961

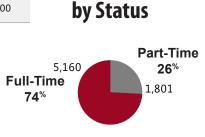
Undergraduate students make up 88% of JSU's total Spring 2015 enrollment.

Undergraduate Enrollment by Gender and Status



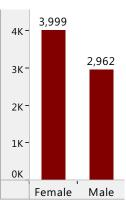
Undergraduate

Enrollment by Gender

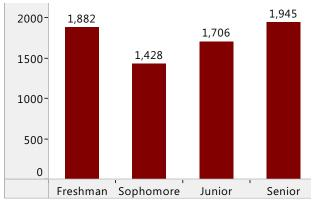


Undergraduate

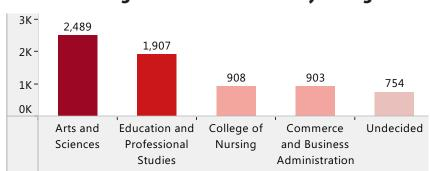
Enrollment



Undergraduate Enrollment by Classification



Undergraduate Enrollment by College

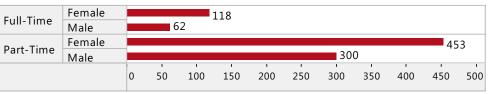


JSU Division of Research, Planning, and Collaboration

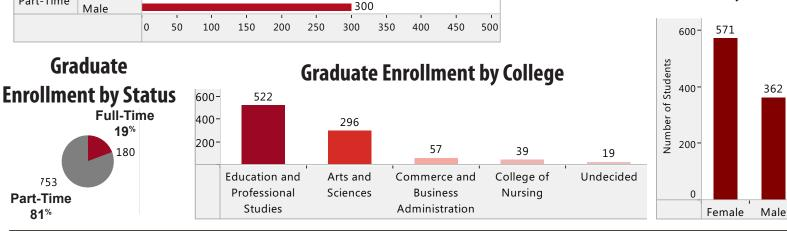
Graduate Enrollment 933

Graduate students make up **12**% of JSU's total enrollment.

Graduate Enrollment by Gender and Status



Graduate Enrollment by Gender



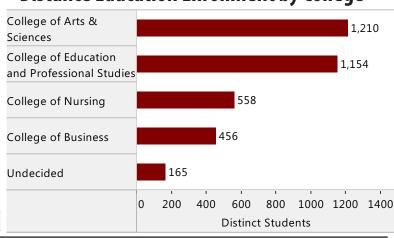
Distance Education

3,543 JSU students are enrolled in Distance Education courses this Spring.

Distance Education Enrollment by Classification

1000-804 800-705 601 600 462 400 200 32 0 Freshman Sophomore Senior Junior Graduate Doctoral

Distance Education Enrollment by College



Faculty and Staff

Full-Time Faculty by Rank					
	Male	Female	Grand Total		
Professor	67	25	92		
Associate Professor	37	34	71		
Assistant Professor	30	33	63		
Instructor	24	64	88		
Grand Total	158	156	314		

Total Faculty			
Full Time Employees	320		
Ineligible	148		
Grand Total	468		

Full-Time Faculty by Gender and Race/Ethnicity				
	Male	Female	Grand Total	
White, Non-Hispanic	141	135	276	
Asian or Pacific Islander	10	6	16	
Black, Non-Hispanic	8	15	23	
Amer. Indian/Alask. Ntv.	1	1	2	
Hispanic	1	2	3	
Grand Total	161	159	320	

Total Employees By Gender and Race/Ethnicity					
	Male	Female	Grand Total		
Amer. Indian/Alask. Ntv.	1	2	3		
Asian or Pacific Islander	15	8	23		
Black, Non-Hispanic	29	55	84		
Hispanic	1	5	6		
Not Reported	1		1		
Other		1	1		
White, Non-Hispanic	391	528	919		
Grand Total	438	599	1,037		

Full-Time Staff By Gender and Race/Ethnicity					
	Male	Female	Grand Total		
Amer. Indian/Alask. Ntv.		1	1		
Asian or Pacific Islander	5	2	7		
Black, Non-Hispanic	13	30	43		
Hispanic		3	3		
White, Non-Hispanic	180	290	470		
Grand Total	198	326	524		

Mission Statement

Jacksonville State University provides distinctive educational, cultural and social experiences for a diverse student population. As a learning-centered university, Jacksonville State University strives to challenge students academically in a responsive environment, meeting students' educational, career and personal goals. As an academic institution, Jacksonville State University seeks to produce broadly educated graduates prepared for global engagement. As a public, comprehensive university, Jacksonville State University promotes excellence in scholarly and service activities consistent with its academic and professional strengths.

Vision Statement

Jacksonville State University strives for continuous improvement as a learning-centered community committed to developing the ability to think critically, solve problems creatively and collaboratively, and communicate effectively.

University Goals

- 1. Educate students to be productive, responsible citizens and effective leaders.
- 2. Advance student learning through academic excellence.
- 3. Increase student and faculty participation in research and service activities.
- 4. Create a diverse learning community that facilitates academic and professional excellence.
- 5. Effectively use technology to support learning, research, information management and evidence based decision making.
- 6. Continuously improve administrative processes and services.
- 7. Enhance revenue growth and financial planning to ensure adequate fiscal resources for the University.

Core Values

- 1. Quality teaching to enhance student learning and leadership skills for employment, citizenship, and life-long development.
- 2. Academic as well as overall excellence in all aspects of university life.
- 3. The ethical, social, intellectual, cultural and physical development of students, faculty, and staff.
- 4. The support of intellectual and academic freedom, dialogue and the free exchange of ideas.
- 5. Building effective relationships and communication paths among departments, faculty, staff, students, and alumni.
- 6. Maintaining diversity in faculty, staff, and student body.
- 7. Enhanced efforts to accommodate students' understanding and needs regarding University policies and practices.
- 8. Enhanced use of and access to current technology.
- 9. Continuous improvement of a learning centered environment.

Division of Research, Planning, and Collaboration Jacksonville State University

Dr. Alicia Simmons, Vice President

203 Bibb Graves Hall, 700 Pelham Road North, Jacksonville, Al 36265
Phone (256) 782-8144 www.jsu.edu/oira email: oira@jsu.edu